# NeXtrac® Merchandising Systems







Also available in Gridwall.

NeXtrac<sup>®</sup> Merchandising

# Portable Gondola

*NeXtrac<sup>®</sup>* Portable Gondolas put your merchandise where your customers are. Lockable wheels keep merchandise in place, yet allow for instant mobility if needed. Use as a stand-alone display, make runs with 2 or more units, or seamlessly integrate into your checkout queue.

#### Features & Benefits:

- Large locking casters for mobility.
- One-inch slat spacing allows more merchandise per square foot.
- Modular design can be used standalone, in runs, or integrated into your checkout queue.
- Up to 600 lbs. load capacity.

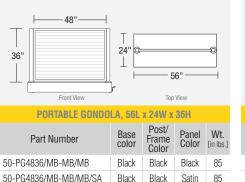


#### SPECIFICATIONS

### Portable Gondola

36" 24"	⊺ 24" ⊥				
PORTABLE GONDO	LA, 32L	x 24W x	36H		
Part Number	Base color	Post/ Frame Color	Panel Color	Wt. [in lbs.]	I
50-PG2436/GY-MB/MB	Gray	Black	Black	63	50-PG24
50-PG2436/GY-MB/MB/SA	Gray	Black	Satin	63	50-PG24
50-PG2436/GY-MB/SA	Gray	Satin	Satin	63	50-PG24
50-PG2436/MB-MB/MB	Black	Black	Black	63	50-PG24
50-PG2436/MB-MB/MB/SA	Black	Black	Satin	63	50-PG24
50-PG2436/MB-MB/SA	Black	Satin	Satin	63	50-PG24

48'



Black

Satin

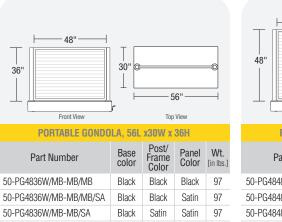
Satin 85

50-PG4836/MB-MB/SA



Part Number 50-PG4848/MB-MB/MB 50-PG4848/MB-MB/MB

50-PG4848/MB-MB/SA




Front Vie PORTABLE 0 Part Number

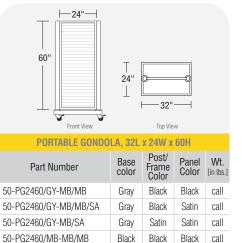
50-PG4848W/MB-MB/M 50-PG4848W/MB-MB/M 50-PG4848W/MB-MB/SA

#### Lavi Industries

⊌ Lavi industries. All hights neserved.

GONDOLA LINK			
Part Number	Description		
80-PGL36	Links two Gondolas		





Black

Black

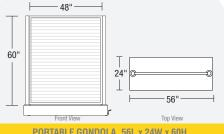
Satin

Satin

call

_i	
	т
	24"
	56"

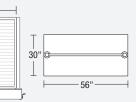
	lop View							
NDOLA, 56L x 24W x 48H								
	Base color	Post/ Frame Color	Panel Color	Wt. [in lbs.]				
	Black	Black	Black	call				
/SA	Black	Black	Satin	call				
	Black	Satin	Satin	call				




50-PG2460/MB-MB/MB/SA

50-PG2460/MB-MB/SA

I OTTABLE GONDOLA, JOL X 24W X OUT						
Part Number	Base color	Post/ Frame Color	Panel Color	Wt. [in lbs.]		
50-PG4860/MB-MB/MB	Black	Black	Black	call		
50-PG4860/MB-MB/MB/SA	Black	Black	Satin	call		
50-PG4860/MB-MB/SA	Black	Satin	Satin	call		



ONDO	LA, 56L	x 30W x	48H	
	Base color	Post/ Frame Color	Panel Color	Wt. [in lbs.]
IB	Black	Black	Black	call
IB/SA	Black	Black	Satin	call
Ą	Black	Satin	Satin	call





# Mobile Merchandiser

Modular, flexible design puts impulse merchandise wherever your customers are.

#### Features & Benefits:

- Flexible design: Use with our slatwall, slat grid, or standard slot rail.
- Slim, double-sided design maximizes sales per square foot.
- Quickly connect multiple units together to form long-runs.
- Locking wheels keeps merchandise in place.

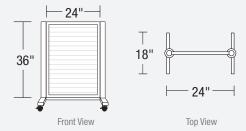


#### SPECIFICATIONS

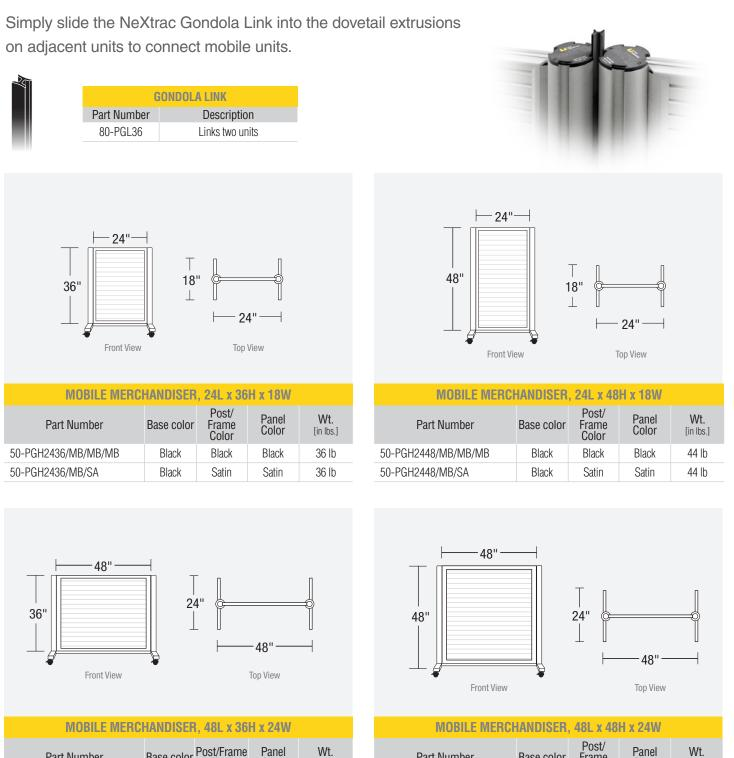
## Mobile Merchandiser

on adjacent units to connect mobile units.

GONDOLA LINK				
Part Number	Description			
80-PGL36	Links two units			



MOBILE MERCHANDISER, 24L x 36H x 18W					
Part Number	Base color	Post/ Frame Color	Panel Color	Wt. [in lbs.]	
50-PGH2436/MB/MB/MB	Black	Black	Black	36 lb	
50-PGH2436/MB/SA	Black	Satin	Satin	36 lb	



MOBILE MERCHANDISER, 48L x 36H x 24W				
Part Number	Base color	Post/Frame Color	Panel Color	Wt. [in lbs.]
50-PGH4836/MB/MB/MB	Black	Black	Black	55 lb
50-PGH4836/MB/SA	Black	Satin	Satin	55 lb

#### **Lavi Industries**

© Lavi Industries. All Rights Reserved.

Part Number	Base color	Frame Color	Panel Color	Wt. [in Ibs.]
50-PGH4848/MB/MB/MB	Black	Black	Black	66 lb
50-PGH4848/MB/SA	Black	Satin	Satin	66 lb





### SPECIFICATIONS

### Slatwall Panel

	50-HSW1004	50-HSW1007	
Size	48" x 36" Slatwall	48" x 42" Slatwall	
Frame Finish	Satin or Matte Black	Satin or Matte Black	
Slatwall Finish	Satin, Matte Black	Satin, Matte Black	
Fits Post [height]	50-3002M [40"]	50-30048M [48"]	
Load Capacity	400 lbs. maximum	400 lbs. maximum	

## Merchandising Posts

	BELTRAC <sup>®</sup> 3002	BELTRAC <sup>®</sup> 30046	BELTRAC <sup>®</sup> 30052	BELTRAC <sup>®</sup> 3005	BELTRAC <sup>®</sup> 3006	BELTRAC <sup>®</sup> 3007	BELTRAC <sup>®</sup> 3008
eight	40 inches	46 inches	52 inches	66 inches	72 inches	84 inches	96 inches
eight (with andard Base)	25.5 - 28 lbs.	26.5 - 29 lbs.	27.5 - 30 lbs.	29.5 - 32 lbs.	31.5 - 34 lbs.	35.5 - 38 lbs.	42.5 - 45 lbs.
nish	Satin Aluminum or Wrinkle Black						
ost Diameter	2 ¾ inches	2 ¾ inches	2 ¾ inches	2 ¾ inches	2 3/4 inches	2 ¾ inches	2 ¾ inches
ost Construc- on	Extruded Aluminum						
ase Connection	Aluminum Insert						
ecommended ase Options &	Standard: 14"						
easurements	Heavy: 14"						
ubberized Base	Standard						

# Slatwall Panel & Merchandising Posts

One-inch aluminum slatwall provides strength and flexibility.

### Features & Benefits:

- Increases impulse-buying at checkout.
- Designed to work seamlessly with new or existing Beltrac® 3000s.
- Provides an engaging experience for customers in line, reducing their perceived wait time.
- Effectively uses retail space, maximizing sales per square foot.
- Extremely flexible and versatile, components work together seamlessly for endless options.
- Modular expandability works within any budget, large or small.



### 🛂 Lavi Industries

Ba Re Ba Me

50-HSW1005	50-HSW1025	50-HSW1002
48" x 48" Slatwall	10" x 48" Slatwall	24" x 36" Half-size Framed Slatwall
Satin or Matte Black	Satin or Matte Black	Satin or Matte Black
Satin, Matte Black	Satin, Matte Black	Satin, Matte Black
50-30052M [52"]	50-3002M [40"]	50-3002M [40"]
400 lbs. maximum	400 lbs. maximum	200 lbs. maximum

П



#### SPECIFICATIONS

### Slatwall Shelves







Part Number	26-SWS1048/XX*	26-SWS1024/XX*
Description	Long 10-inch deep shelf	Short 10-inch deep
Dimensions	48" wide by 10" deep	24" wide by 10" dee
Available Colors	Gray (GY), Matte Black (MB), White (LW)	Gray (GY), Matte Bla

Part Number	26-SWS1048/XX*	26-SWS1024/XX*
Description	Long 10-inch deep shelf	Short 10-inch deep shelf
Dimensions	48" wide by 10" deep	24" wide by 10" deep
Available Colors	Gray (GY), Matte Black (MB), White (LW)	Gray (GY), Matte Black (MB), White (LW)
Part Number	26-SWS0848/XX*	26-SWS0824/XX*
Description	Long 8-inch deep shelf	Short 8-inch deep shelf
Dimensions	48" wide by 8" deep	24" wide by 8" deep
Available Colors	Gray (GY), Matte Black (MB), White (LW)	Gray (GY), Matte Black (MB), White (LW)

# Slatwall Shelves

Showcase your merchandise with genuine NeXtrac shelves.


### Features & Benefits:

- Captured shelves keep merchandise in place.
- Maximize your merchandising opportunities by displaying last-minute "reminder" items the customer may have forgotten to place in their cart.
- Clearly displayed merchandise increases impulse sales.
- 10-inch deep corner shelves allow for merchandising on inside corners.






ep shelf
еер
Black (MB), White (LW)



	SPECIALTY SHELVES		
*			
Part Number	26-SWS1024/XX*/RC		
Description	Right Corner 10-inch deep shelf		
Dimensions	24" x 10" deep		
Available Colors	Gray (GY), Matte Black (MB), White (LW)		
	1		
Part Number	26-SWS1024/XX*/LC		
Part Number Description	26-SWS1024/XX*/LC Left Corner 10-inch deep shelf		
Description Dimensions			
Description	Left Corner 10-inch deep shelf		

Part Number	26-SWS1048/ADJ/XX*
Description	Adjustable shelf with 5-position tilt
Dimensions	48" × 10" deep
Available Colors	Gray (GY)

\*XX = COLOR DESIGNATION



# Baskets, Hooks & Trays

Increase impulse sales with clearly-displayed merchandise.

#### Features & Benefits:

Our assortment of hooks and baskets allow for a variety of merchandising solutions. Their standardized design will also allow them to be incorporated into your existing fixtures.



#### SPECIFICATIONS

### Baskets, Hooks & Trays

STANDARD HOOKS				
Product Description	2-inch hooks	4-inch hooks	6-inch hooks	8-inch hooks
Part Numbers	808811	809049	808685	807235
Colors Available	Black or Chrome	Black or Chrome	Black or Chrome	Black or Chrome



	k

SCANNER HOOKS

BASKETS

Product Description2-inch Scanner Hooks4-inch SPart Numbers820020/CL/SET820040/0Colors AvailableBlack or ChromeBlack or



Product Description	Small Baskets	Large Baskets	Endless Wire Basket
Part Number[s]	809679 (Black) or 809680 (Chrome)	806772 (Black) or 808681 (Chrome)	26-1248E/CL
Dimensions	L=12", W=6", D=6"	L=24", W=12", D=4"	L=48", W=12", D=8"
Colors Available	Black or Chrome	Black or Chrome	Chrome (only)
Accessories			Shelf Dividers: 26-1201SI/CL

#### DUAL BIN SLATWALL TOPPER WITH SIGN HOLDER

Product Description	Clear Acrylic Dual-bin Slatwall Top
Part Number	80-DBT1212-CL
Bin Dimensions	OVERALL: L=12" W=113/4", D= 21/4"
Sign Holder Dimensions	L=11", D=21/2"
Material/Color	Clear Acrylic

#### 📕 Lavi Industries

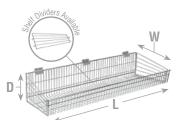






Scanner Hooks	6-inch Scanner Hooks	8-inch Scanner Hooks
/CL/SET	820060/CL/SET	820080/CL/SET
r Chrome	Black or Chrome	Black or Chrome







pper

#### INDIVIDUAL BINS: L=12", W=5"



# Wire Basket Endcap Kits

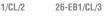
Easily add endcap merchandising to your NeXtrac system

#### Features & Benefits:

- Endcap design helps merchandise to cross-traffic or in a switchback
- Large, deep basket keeps merchandise in place
- Heavy-gauge wire withstands heavy use
- Kit contains 2 Standard Slot Extrusions, 2 Brackets per Basket, and 2 or 3 heavy-gauge Wire Baskets (Stanchion sold separately)

еер
еер
еер





# NeXtrac<sup>®</sup> Cover

Keep merchandise safe and secure during non-operating hours.

Features & Benefits:

**Deters theft!** 

and construction.

While the NeXtrac Cover makes it difficult for thieves to access your merchandise and is a great theft deterrent, it can't prevent theft due to the nature of its material

- Works with standard 4' x 3' Slatwall panels.
- Keeps merchandise safely hidden during non-operating hours.
- Toggle cord lock makes this cover simple to install and remove.
- Durable and fire-retardant ripstop nylon.
- Folds flat easily for storage.

#### PART NUMBER DESCRIPTION

60-GCV001/BK Fits 4' x 3' panels. Made of fire-retardant black nylon.

### Lavi Industries

#### © Lavi Industries. All Rights Reserved.





#### SPECIFICATIONS

### Clip Signage for Slatwall Panels

	1/1	// / /	// //		1/
PART NUMBER	80-1150SFH	80-1130SFV	80-1130SFH	80-1141SFV	80-1141SFH
MEDIA SIZE	7" x 5.5"	7" x 11"	11" x 7"	8.5" x 11"	11" x 8.5"
OVERALL DIMS	7" wide x 7" high x 1.5" deep	7" wide x 12.5" high x 1.5" deep	11" wide x 8.5" high x 1.5" deep	8.5" wide x 12.5" high x 1.5" deep	11" wide x 10" high x 1.5" deep
WEIGHT	.5 lbs.	1 lbs.	1 lbs.	1 lbs.	1 lbs.

PART NUMBER	80-11824SFH	80-11836SFH	80-11924SFH	80-11936SFH
MEDIA SIZE	24" x 4"	36" x 4"	24" x 10"	36" x 10"
OVERALL DIMS	24" wide x 5.5" high x 1.5" deep	36" wide x 5.5" high x 1.5" deep	24" wide x 11.5" high x 1.5" deep	36" wide x 11.5" high x 1.5" deep
WEIGHT	1 lbs.	1.5 lbs.	3 lbs.	4 lbs.

# Clip Signage for Slatwall Panels

Easily add signage or branding to the top of in-queue merchandising displays.

#### Features & Benefits:

- Easy to install. Just snap onto the frame and slide into position as necessary.
- Paper media can be easily changed.
- Many sizes to fit your message.
- Scratch resistent.
- Increase brand exposure to a captive audience.



## Changing graphics is easy!

- **1.** Remove the black plastic clip(s) and gently separate the edges of the acrylic holder, taking care not to open it too wide to prevent cracking.
- 2. Insert paper graphic and work it in between the acrylic.
- 3. Once graphic is positioned, replace the black plastic clips.
- Snap the assembled sign frame onto a Hinged Frame Panel. To replace graphics, repeat as necessary.

#### 🔓 Lavi Industries



ASY! te the it too rylic. tic clips. me Panel. (or Hinged Frame Panel (or Hinged Frame Panel)



**NeXtrac®** Merchandising Systems

## Lavi Industries

27810 Avenue Hopkins, Valencia CA 91355 800.624.6225 • lavi.com

© Lavi Industries. All Rights Reserved.